The Lockdown Effect: Implications of the COVID-19 Pandemic on Internet Traffic

Oliver Gasser, Max Planck Institute for Informatics

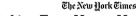
RIPE81 Meeting | Virtual | 27-30 Oct 2020

COVID-19 and the Internet

COVID-19 and the Internet

euronews.

Coronavirus: Half of humanity now on lockdown as 90 countries call for confinement



Working From Home: How Coronavirus Could Affect the Workplace



Will Shift to Remote Teaching Be Boon or Bane for Online Learning?



Under lockdown, Italy's social and family life goes virtual

COVID-19 and the Internet

euronews.

Coronavirus: Half of humanity now on lockdown as 90 countries call for confinement

The New York Times

Working From Home: How Coronavirus Could Affect the Workplace



Will Shift to Remote Teaching Be Boon or Bane for Online Learning?



Under lockdown, Italy's social and family life goes virtual

The Internet is essential in all these efforts, but how well does it cope?

Goals of this presentation

 \bullet Understand the impact of the COVID-19 pandemic on different types of networks

Goals of this presentation

- Understand the **impact** of the COVID-19 pandemic on different types of networks
- Present our results from different networks in the core and at the edge

Goals of this presentation

- Understand the **impact** of the COVID-19 pandemic on different types of networks
- Present our results from different networks in the core and at the edge
- Get to know **your experience** during COVID-19

Lots of data

- Edge network: Large European ISP
- Core networks: 3 IXPs in Central Europe, Southern Europe, and at US East Coast
- Academic network: REDIMadrid university network in Madrid

Lots of data, lots of data crunchers

- Edge network: Large European ISP
- Core networks: 3 IXPs in Central Europe, Southern Europe, and at US East Coast
- Academic network: REDIMadrid university network in Madrid



Anja Feldmann MPII



Oliver Gasser



Franziska Lichtblau



Enric Pujol BENOCS



Ingmar Poese



Christoph Dietzel



Daniel Wagner DE-CIX



Matthias Wichtlhu DE-CIX



Juan Tapiador Universidad Carlos III de Madrid



Narseo Vallina Rodriguez IMDEA, ICSI

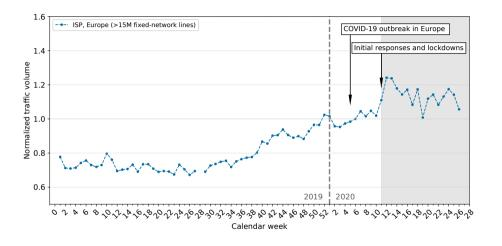


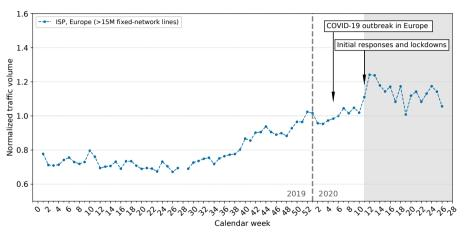
Oliver Hohlfeld Brandenburg University of Technology



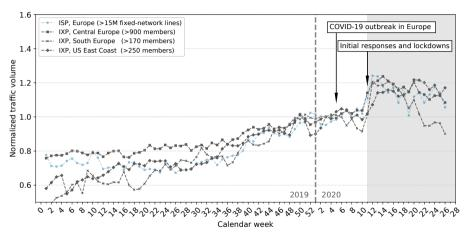
Georgios Smaragdakis TU Berlin, MPII

Traffic changes in different networks

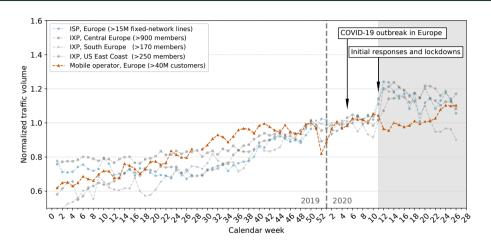




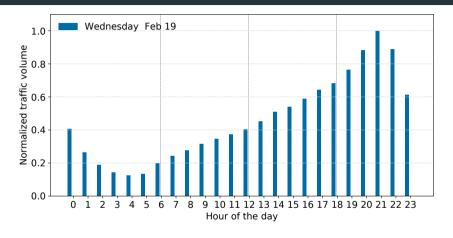
Once the lockdown started the ISP saw a +30% increase in traffic which normally spans over multiple months.

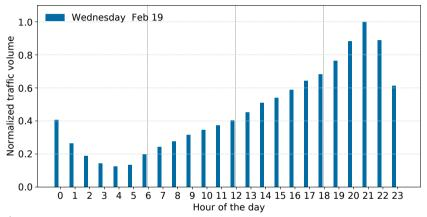


Similar behavior for the IXPs; for the IXP CE and IXP US the traffic levels remain elevated.

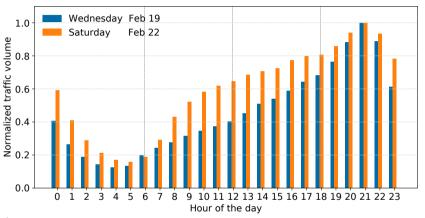


Once the lockdown started mobile traffic decreased measurably and increased again with the first relaxations in mid April.

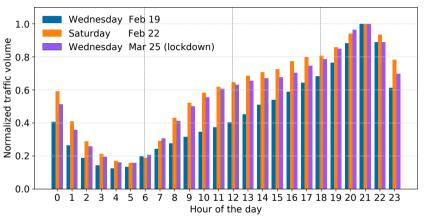




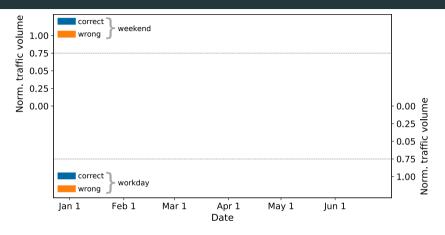
- Regular patterns
 - Workday: Strong increase in evening hours



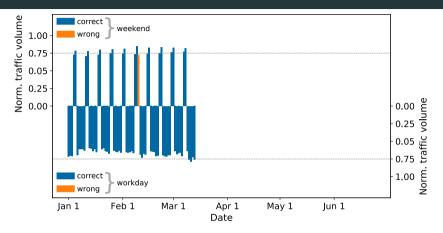
- Regular patterns
 - Workday: Strong increase in evening hours
 - Weekend: More traffic during daytime



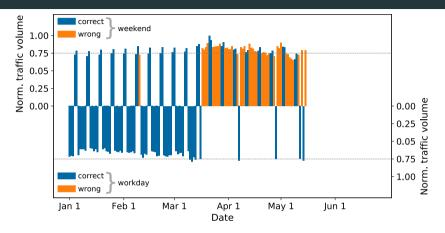
- Regular patterns
 - Workday: Strong increase in evening hours
 - Weekend: More traffic during daytime
- During lockdown: Workdays look more like weekends



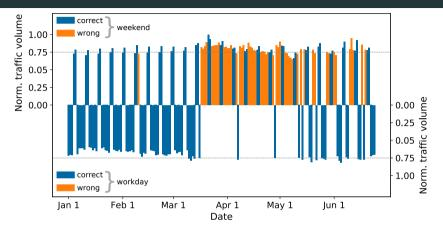
• Classify days into workdays or weekends using traffic patterns



- Classify days into workdays or weekends using traffic patterns
- Pre-lockdown: Most days are classified correctly

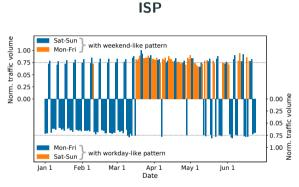


- Classify days into workdays or weekends using traffic patterns
- Pre-lockdown: Most days are classified correctly
- During lockdown: Workdays are classified as weekends

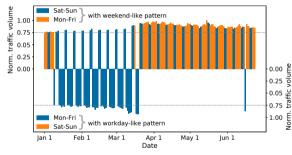


- Classify days into workdays or weekends using traffic patterns
- Pre-lockdown: Most days are classified correctly
- During lockdown: Workdays are classified as weekends; recovering after mid-May

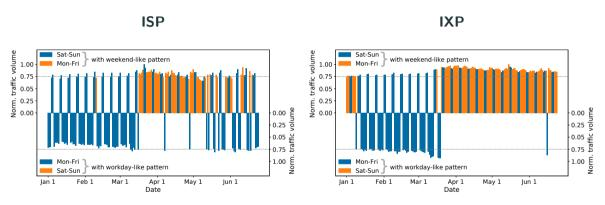
Changes in workday vs. weekend patterns: ISP vs. IXP







Changes in workday vs. weekend patterns: ISP vs. IXP



At both vantage points workdays are mostly classified as weekends

Poll

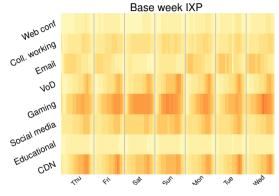
Q: Did the traffic in YOUR network change during the lockdown?

- Increase in traffic (more than 10%)
- No significant change (0–10%)
- Decrease in traffic

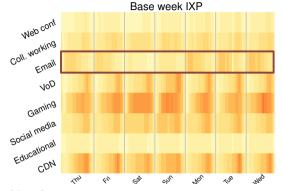
Application-level traffic changes

 \bullet Classify based on transport ports and $src/dst\ ASes$

• Classify based on transport ports and src/dst ASes

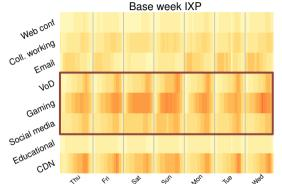


 \bullet Classify based on transport ports and $src/dst\ ASes$



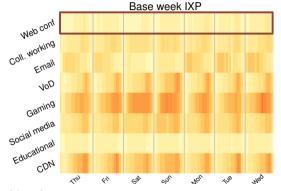
• Email during working hours

Classify based on transport ports and src/dst ASes

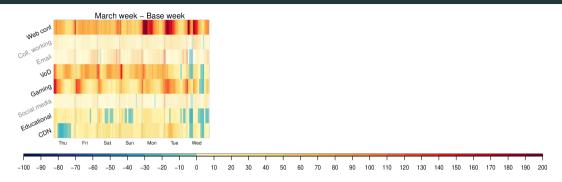


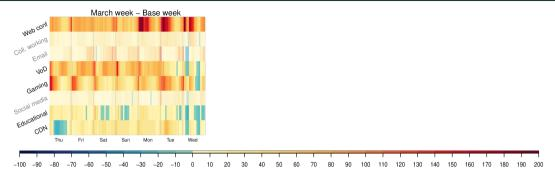
- Email during working hours
- Video, gaming, and social media during evening hours

Classify based on transport ports and src/dst ASes



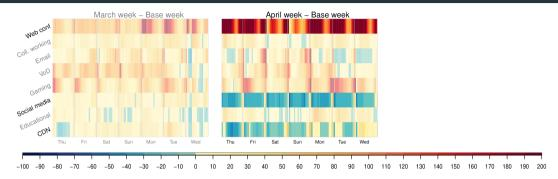
- Email during working hours
- Video, gaming, and social media during evening hours
- Hardly any web conferencing





March:

- Increase in web conf., VoD, and gaming
- Partial decrease in CDN and educational traffic

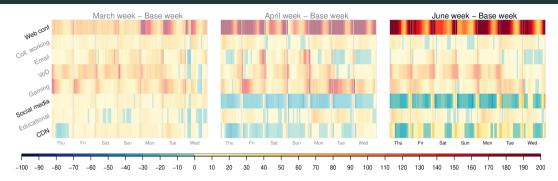


March:

- Increase in web conf., VoD, and gaming
- Partial decrease in CDN and educational traffic

April:

- Strong increase in web conf.
- Decrease in CDN and social media traffic



March:

- Increase in web conf., VoD, and gaming
- Partial decrease in CDN and educational traffic

April & June:

- Strong increase in web conf.
- Decrease in CDN and social media traffic

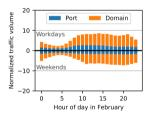
VPN traffic: Central European IXP

VPN identification

- Port-based: Well known port/proto combinations exclusively used by VPN services
- Domain-based: For TCP/443 traffic, IPs labeled *vpn*, but not www.

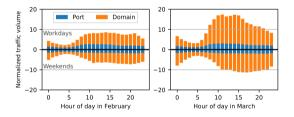
VPN identification

- Port-based: Well known port/proto combinations exclusively used by VPN services
- Domain-based: For TCP/443 traffic, IPs labeled *vpn*, but not www.



VPN identification

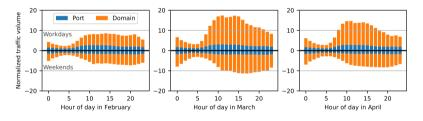
- Port-based: Well known port/proto combinations exclusively used by VPN services
- Domain-based: For TCP/443 traffic, IPs labeled *vpn*, but not www.



• 200% increase in VPN traffic in March during working hours

VPN identification

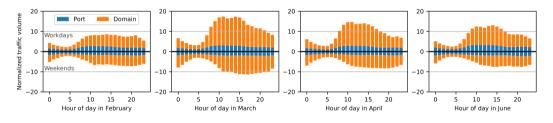
- Port-based: Well known port/proto combinations exclusively used by VPN services
- Domain-based: For TCP/443 traffic, IPs labeled *vpn*, but not www.



- 200% increase in VPN traffic in March during working hours
- Slight decrease in April

VPN identification

- Port-based: Well known port/proto combinations exclusively used by VPN services
- Domain-based: For TCP/443 traffic, IPs labeled *vpn*, but not www.



- 200% increase in VPN traffic in March during working hours
- Slight decrease in April & June

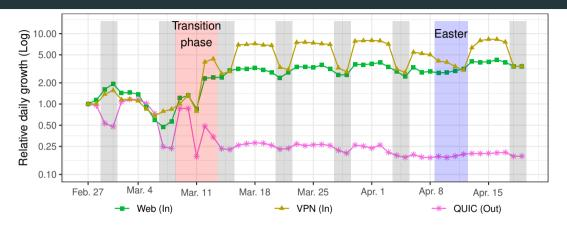
Poll

Q: Did certain parts of the traffic in YOUR network change during the lockdown?

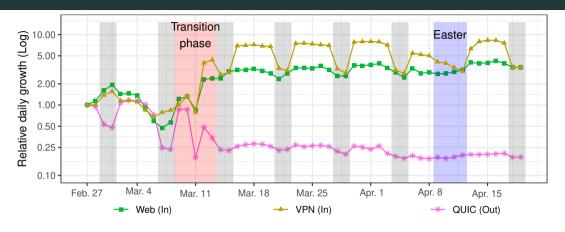
- Increase for certain parts of the traffic
- Decrease for certain parts of the traffic
- Increase & decrease for certain parts of the traffic
- No change

How did edu traffic change?

Daily connections for different traffic classes at REDIMadrid



Daily connections for different traffic classes at REDIMadrid




- Increase in incoming web and VPN traffic
- Decrease of outgoing QUIC traffic

What we found

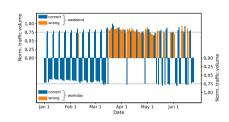
$\textbf{People change} \rightarrow \textbf{traffic changes}$

• Traffic increase of 15-30% within a few days




$\textbf{People change} \rightarrow \textbf{traffic changes}$

- Traffic increase of 15-30% within a few days
- Difference between workday and weekend vanishes




$\textbf{People change} \rightarrow \textbf{traffic changes}$

- Traffic increase of 15-30% within a few days
- Difference between workday and weekend vanishes
- Applications for remote work, education,
 VPN, and video conferencing see significant increase in traffic




People change \rightarrow traffic changes

- Traffic increase of 15-30% within a few days
- Difference between workday and weekend vanishes
- Applications for remote work, education,
 VPN, and video conferencing see significant increase in traffic
- Absence of users can lead to decrease in traffic



People change \rightarrow traffic changes

- Traffic increase of 15-30% within a few days
- Difference between workday and weekend vanishes
- Applications for remote work, education,
 VPN, and video conferencing see significant increase in traffic
- Absence of users can lead to decrease in traffic



The impact of the COVID-19 pandemic is directly reflected in changes to Internet traffic.

Poll

Q: Is YOUR network prepared for a second lockdown?

- Yes, better than for the first lockdown
- Yes, similarly as for the first lockdown
- No, we are just hoping for the best

How did the Internet do?

The Internet at our vantage points was able to cope with

- Major demand changes
- Major application changes

How did YOUR Internet do?

The Internet at our vantage points was able to cope with

- Major demand changes
- Major application changes

How was your experience?

- How well did your network cope?
- Did you see changes in traffic patterns?
- Did you experience outages, congestion, etc.?
- Did you have to provision additional capacity?
- . . .

How did YOUR Internet do?

The Internet at our vantage points was able to cope with

- Major demand changes
- Major application changes

How was your experience?

- How well did your network cope?
- Did you see changes in traffic patterns?
- Did you experience outages, congestion, etc.?
- Did you have to provision additional capacity?
- ...

Is this the **new normal**?

How did YOUR Internet do?

The Internet at our vantage points was able to cope with

- Major demand changes
- Major application changes

How was your experience?

- How well did your network cope?
- Did you see changes in traffic patterns?
- Did you experience outages, congestion, etc.?
- Did you have to provision additional capacity?
- ...

Is this the **new normal**?

oliver.gasser@mpi-inf.mpg.de



arXiv:2008.10959